PEACE AND SECURITY

UKRAINE AND CENTRAL EUROPE: ATTITUDES AND PERCEPTIONS

Tetiana Kostiuchenko, Sergiy Gerasymchuk, Mariia Koval-Honchar December 2022 This report sums up the result of an opinion poll conducted in Ukraine and 7 countries of Central Europe in October 2022.

The top three countries with a very or rather positive attitude towards Ukraine before the full-scale invasion on February 24, 2022, and now remain the same: Moldova, Lithuania, and Poland. The positive perception of Ukraine has increased in Lithuania (74% vs. 62% before) and Poland (61% vs. 53% before), while it has decreased in Moldova (62% vs. 71% before).

More than half of the respondents in every surveyed country agreed that Ukraine should eventually become a full member of the EU. In most countries, a similar percentage is shown for NATO.





PEACE AND SECURITY

UKRAINE AND CENTRAL EUROPE: ATTITUDES AND PERCEPTIONS

Contents

1	Methodology	2
2	Summary	3
3	Results	5
3.1	Most visited countries and purposes of the visits	
3.2	Key associations	6
3.3	Attitude towards other countries before and after February 2022	6
3.4	Awareness of regional initiatives	
3.5	Ukraine's membership in the EU and NATO	10
3.6	Perception of bilateral relations	
3.7	Ways to tackle various threats	12
3.8	Preparedness for personal inconveniences or economic difficulties in order to strengthen	
	a country's army	
3.9	Leadership roles	
3.10	Destination countries for Ukrainians affected by Russia's war: an exploration of mutual awareness	s16
3.11	Safety against the background of Russia's war in Ukraine	20
3.12	Military and economic support for Ukraine	20
3.13	NATO contingents and assessment of Russia's aggression	22
3.14	National interests and consequences of Russia's war in Ukraine	22
3.15	Joint condemnation of crimes	27

METHODOLOGY

Target audience: Population of Ukraine, Poland, Czech Republic, Hungary, Slovakia, Lithuania, Romania, Moldova 18+ y.o.

Method: CAWI – computer-assisted web interviews

Fieldwork: The field part was conducted by LLC Info Sapiens Int. during October 13-31, 2022

Sample size:

1

1213 CAWI in Ukraine (max sample error is 2,8%); 1105 CAWI in Poland (max sample error is 2,9%); 1101 CAWI in Czech Republic (max sample error is 3,0%); 1116 CAWI in Hungary (max sample error is 2,9%); 1105 CAWI in Slovakia (max sample error is 2,9%); 1100 CAWI in Lithuania (max sample error is 3,0%); 1105 CAWI in Romania (max sample error is 2,9%); 436 CAWI in Moldova (max sample error is 4,7%).

The data was weighted to represent the population of each country by sex, age, and region. Maximum sample error per different samples is larger than the general one, but allows to draw conclusions.

The researched was initiated and organized by the Representation of the Friedrich-Ebert-Stiftung in Ukraine and the Foreign Policy Council Ukrainian Prism.

2

SUMMARY

Ukrainians had visited Poland (38%) the most before February 24, 2022, and Ukraine was visited the most by Moldova (50%). The main reason for both was tourism.

In general, Ukraine is primarily associated with war, but also with neighbors and friends. The main associations of Ukrainians about each of the listed countries differ, they are "anti-Ukrainian" for Hungary, "Roma" for Romania, "wine" for Moldova and "help", "friends" for other countries.

Ukrainians had the best attitude before the start of the full-scale invasion towards people from Poland (88% very or rather positive), Lithuania and Czech Republic (73% each very or rather positive). They have the best attitude now towards people in Poland (91% very or rather positive), Lithuania and Latvia (79% each very or rather positive). Ukrainians had the worst attitude towards Hungary (30% very or rather negative), and still have it (43% very or rather negative).

TOP-3 countries with a very or rather positive attitude towards Ukraine before the start of the full-scale invasion and now is the same. These are Moldova, Lithuania, and Poland. The positive perception of Ukraine has grown in Lithuania (74% vs 62% before) and Poland (61% vs 53% before) and declined in Moldova (62% vs 71% before).

The most well-known format of regional cooperation for Ukrainians is Warsaw-London-Kyiv format, while the most well-known format for countries belonging to the Visegrad Four is Visegrad Four respectively. Ukrainians show a high level of interest in almost all formats of regional cooperation, and for people from Romania and Hungary the format of Lublin triangle attracts the greatest interest.

More than half of the respondents in every country agreed that Ukraine should eventually become a full member of the EU and in most countries a similar percentage is shown for NATO.

Ukrainians tend to think that the most successful are Ukraine's relations in matters of European integration while other countries mostly name matters of economic cooperation. The most problematic issues are about historical memory for all countries, including Ukraine. According to respondents from all countries, the most effective way to resolve the military threat from Russia is on NATO level, and the majority think that the most effective way to resolve the energy crisis, economic difficulties, fighting inflation and stability of democracy is at the EU level. In the majority of countries people think that the most effective way to resolve radical political movements is at the EU level, while Ukrainians believe that the most effective way is at the national level of Ukraine (44%).

Ukraine, Lithuania and Poland are in TOP-3 by the readiness to personal inconveniences or economic difficulties in order to strengthen their country army (78%, 50%, and 40% reported "yes" or "rather yes"). Moldova, Slovakia and Czech Republic are rather unprepared for personal inconveniences or economic difficulties (56%, 54%, and 44% reported "definitely" or "rather not ready").

Ukrainians think that Poland (50%) is more likely to become or already is a leader in Europe, and Ukraine ranks second (39%). Other listed countries tend to think so except for Czech Republic and Moldova. Also, Ukrainians think that Great Britain is more likely to become or already is a leader in Europe (55%), when other listed countries tend to think that Germany is more likely to become or be the one.

Based on the research, the largest number of people moved to Poland because of the Russian war in Ukraine: 78% of Ukrainians have relatives, friends or acquaintances who went to this country. TOP-3 countries with the highest level of migration experience are Poland (mean 5.98), Estonia (mean 5.80) and Lithuania (mean 5.76).

Ukrainians are well or somewhat informed the most about Poland (68% somewhat or very well informed) and also tend to search for information or news about political events and social life the most there (59% and 54%).

Most people in the polled countries of Central Europe don't know personally anyone who moved to their country because of Russia's war in Ukraine but feel rather positive towards Ukrainians who left for their country because of the war.

More than half of respondents from Lithuania and Poland tend to the fact that the Central European and Baltic states should provide even more military and economic support to Ukraine, while Slovakia, Hungary and Czech Republic definitely or rather disagree with it. Respondents from Lithuania, Poland and Moldova also tend to the fact that the Central European and Baltic states should provide even more economic support to Ukraine.Respondents from Lithuania think that there is rather an insufficient number of NATO contingents on their territory (40% definitely or rather insufficient), in other countries respondents are rather satisfied with it.

Countries that mostly agree with the statement "Russian aggression in Ukraine is groundless" are Poland and Lithuania, 41% of respondents from Moldova rather agree with the statement "Russian aggression in Ukraine is a reaction to the decisions and actions of Western countries". National interests prevail in the formation of

the foreign policy in Hungary (45%) and Poland (37%), compared to others.

The majority of respondents from all the countries feel the consequences of Russia's war against Ukraine in their country. The most popular consequences for all countries are rising prices for goods and utility services, threats to the security of the country.

The most popular sources of information about events in Ukraine for all the countries are national TV and national news websites, so respondents trust their country's national media sources the most.

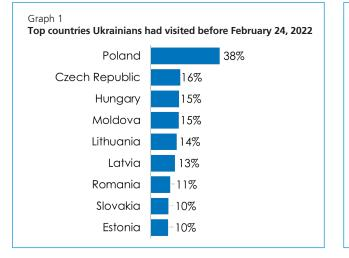
The majority support the joint condemnation of the crimes of communism and the joint condemnation of Russia's war crimes in Ukraine.

RESULTS

3.1 MOST VISITED COUNTRIES AND PURPOSES OF THE VISITS

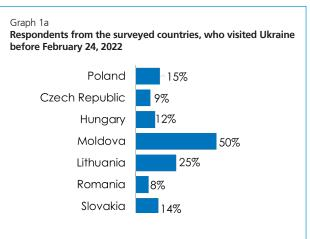
Top countries Ukrainians had visited the most before February 24, 2022 are Poland (38%), Czech Republic (16%), Hungary and Moldova (15% each). Half of the respondents from Moldova had visited Ukraine before February 24, 25% Lithuanians and 15% Polish made a visit too.

Mostly Ukrainians visited all listed countries for tourism: 79% for Lithuania, 77% for Estonia, 70% for Latvia and

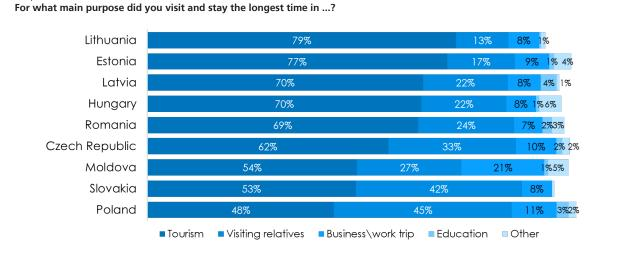


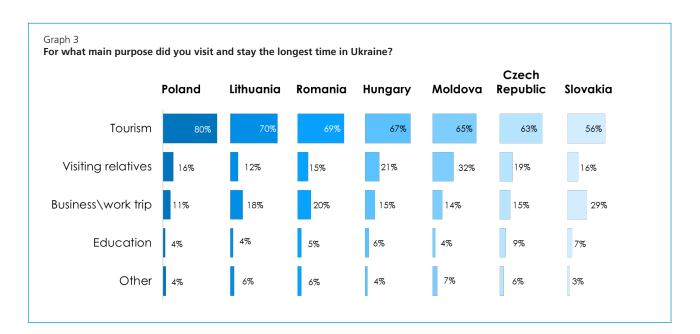
Hungary. Almost half of Ukrainians visited their relatives in Poland (45%) and Slovakia (42%). The highest percentage of Ukrainians who visited other countries for business and work is among those who visited Moldova (21%).

People mostly visited Ukraine for tourism: 80% for Poland, 70% for Lithuania, 69% for Romania. Also, one third of people from Moldova (32%) visited their relatives in Ukraine. The highest percentage of those who visited Ukraine for business and work is among citizens of Slovakia: 29% visited Ukraine for work.



Graph 2





3.2 KEY ASSOCIATIONS

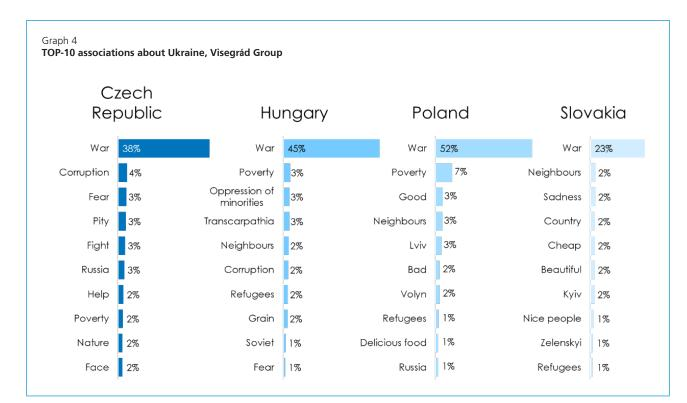
"War" is the most popular association about Ukraine for respondents in all the countries in Visegrád Group.

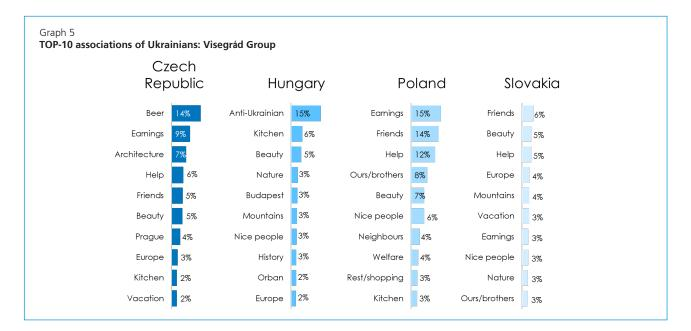
Ukrainians associate all countries in Visegrád Group with "help" and "friends", except for Hungary. The most popular association about Hungary is "Anti-Ukrainian".

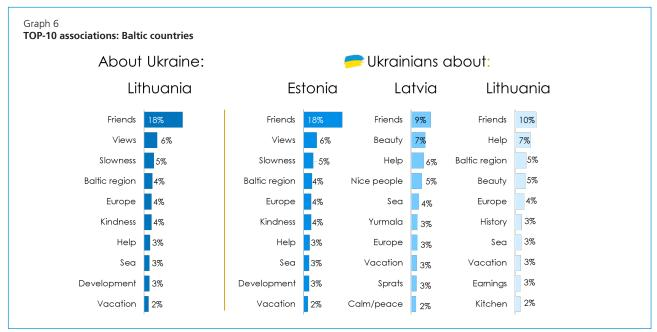
Respondents from Lithuania mentioned the association "friends" the most when thinking about Ukraine, the same is for Ukrainians' association about all 3 listed Baltic countries. Ukrainians also associate Estonia, Latvia and Lithuania together with "Europe", "help" and "vacation". "War" is the most popular association with Ukraine for respondents in Romania and Moldova, "neighbors" were also mentioned in both countries. Ukrainians associate Romania with "Roma" and "Dracula" the most, and Moldova with "wine" and "grapes".

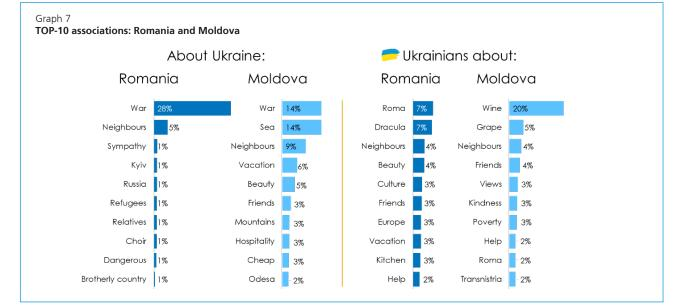
3.3 ATTITUDE TOWARDS OTHER COUNTRIES BEFORE AND AFTER FEBRUARY 2022

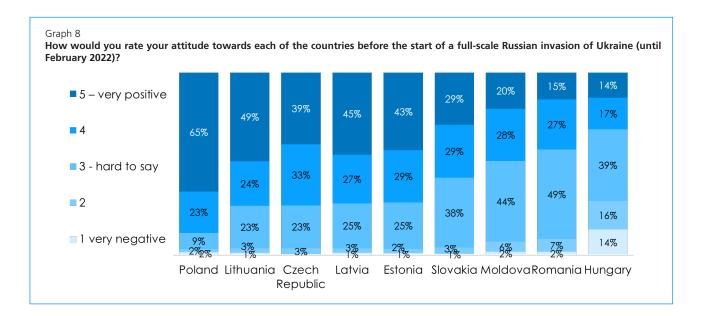
Ukrainians had the best attitude before the start of the fullscale invasion towards people from Poland (88% very or rather positive), Lithuania and Czech Republic (73% each very or rather positive). They had the worst attitude towards Hungary (30% very or rather negative).



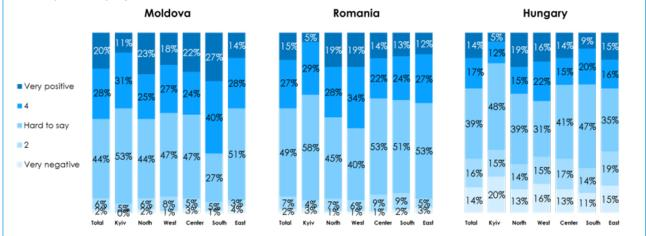








How would you rate your attitude towards each of the countries before the start of a full-scale Russian invasion of Ukraine (until February 2022)? (by region)



Residents from the South of Ukraine are the most positive towards Moldova, and they are mostly sure in their choice: the number of those who are not sure is the smallest (27%). The number of those who are not sure is the highest for Romania compared to other countries (49%). 53% of residents from the West of Ukraine had a positive attitude towards Romania before the full-scale invasion, which is the biggest percentage for Ukraine. Residents of Kyiv had the least positive attitude towards Hungary: only 17% had a positive attitude before the full-scale invasion.

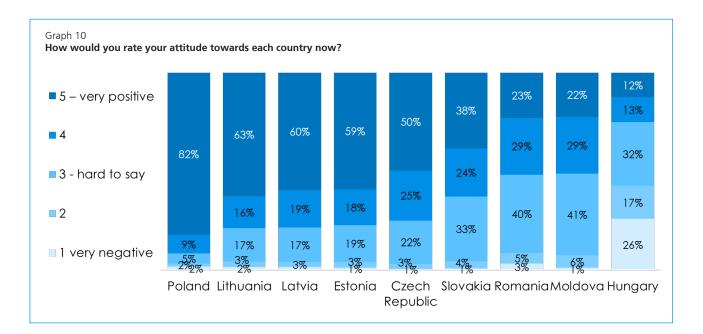
Ukrainians have the best attitude now towards people in Poland (91% very or rather positive), Lithuania and Latvia (79% each very or rather positive). They still have the worst attitude towards Hungary, compared to other countries (43% very or rather negative).

The number of those who are not sure towards different countries now is the biggest towards Romania (40%) and Moldova (41%). Also, the share of people who have a negative attitude towards Hungary among the residents of Kyiv has significantly increased (35% vs 56% very or rather negative).

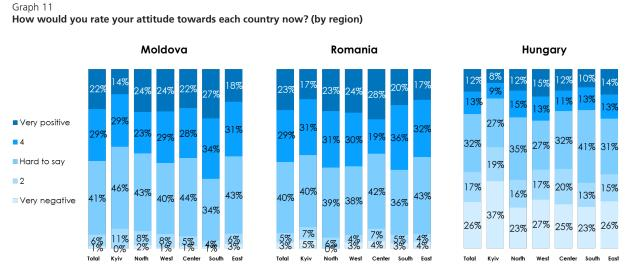
The best attitude towards Ukraine before the start of the full-scale invasion was in Moldova (71% very or rather positive), Lithuania (62%), and Poland (53%). The number of those who are not sure in their attitude towards Ukraine is the biggest in Hungary (46%).

TOP-3 countries with the very or rather positive attitude towards Ukraine now is the same, but with Lithuania on the first place (74% compared to 62% before the full-scale invasion), followed by Poland (61% vs 53% before), and Moldova where the positive perception of Ukraine declined (62% vs 71% before).

The number of people who have a positive attitude towards Ukraine has increased in Romania compared to before February 24 (52% very or rather positive). Contrarily, almost a third (28%) of people in Slovakia began to have a negative attitude towards Ukraine, while this percentage was only 20% until February 24. The number of people in Hungary who have a very negative attitude towards Ukraine increased by 7%, and the number of those who were undecided decreased by 10%.

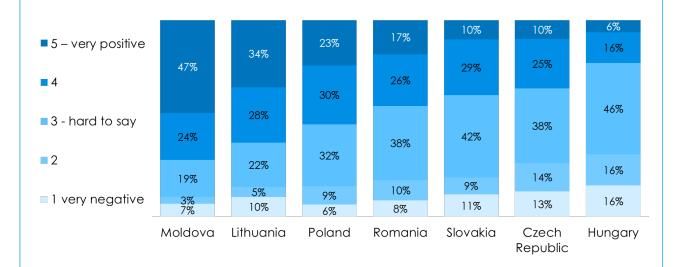


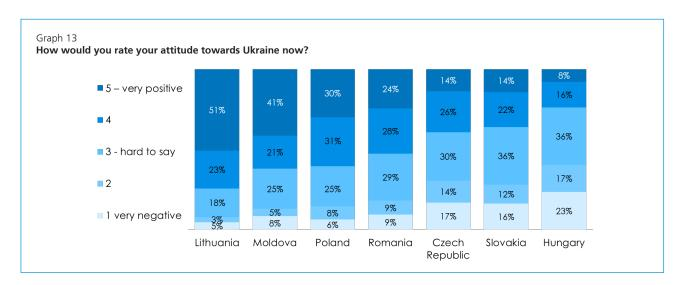






How would you rate your attitude towards Ukraine before the start of a full-scale Russian invasion of Ukraine (until February 2022)?





3.4 AWARENESS OF REGIONAL INITIATIVES

In Slovakia, Hungary, Poland, and Czech Republic people are the most aware of the Visegrád Four (49%, 41%, 34% and 30% respectively). Ukrainians are the most aware of Warsaw-London-Kyiv format (25%).

In Ukraine, almost all formats of regional cooperation attract rather high interest (more than 40% did not hear of them, but would like to know more). The Lublin triangle attracts the greatest interest in Romania (51%) and Hungary (43%).¹

3.5 UKRAINE'S MEMBERSHIP IN THE EU AND NATO

More than half of the respondents in all listed countries agreed that Ukraine should eventually become a full member of the European Union. Ukraine, Lithuania and Poland are in TOP-3 by the answers "Yes" (91%, 88%, and 82% reported answers "Yes").

More than half of the respondents in the majority of countries agreed that Ukraine should eventually become a full member of NATO, except for Moldova (49% named specific possible terms) and Hungary (47% named specific possible terms). Between European countries, the highest number of those who believe that it is possible within a year is in Lithuania (46%), when a third of respondents from Slovakia and Hungary never see Ukraine in NATO (33% and 35%).

In Moldova, people aged 35+ are the most skeptical about Ukraine's membership in NATO. At the same time, supporting Ukraine's accession to NATO in the short term does not depend on the level of education.

Graph 14

Please indicate whether or not you know the following formats of regional cooperation between your country and Ukraine? % of those who chose "Yes, I know"										
	Ukraine	Poland	Slovakia	Hungary	Czech Republic	Lithuania	Romania	Moldova		
Warsaw-London-Kyiv	25%	16%	7%	5%	4%	11%	6%	9%		
Lublin Triangle	14%	10%	3%	4%	3%	9%	4%	4%		
The Visegrad Four	13%	34%	49%	41%	30%	8%	8%	4%		
Three Seas initiative	11%	24	% 4%	4%	3%	7%	7%	8%		
Bucharest-Chisinau-Kyiv	7%	9%	4%	3%	3%	7%	12%	20%		

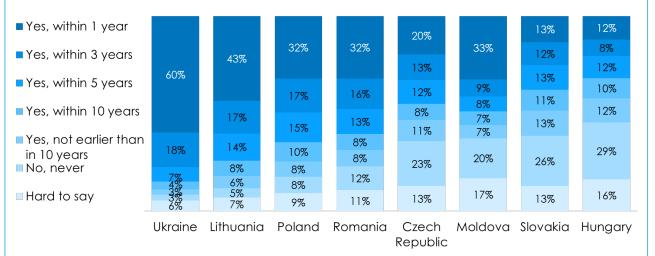
¹ In the questions in all the countries, the phrase "...regional cooperation of Ukraine with your country" remained, although this was not relevant for some formats, e.g. for the "Warsaw-London-Kyiv" format in Romania or Lithuania, etc. However, the research team assumes that the attention of the interviewees was focused on the "formats of regional cooperation" issue because we observe a higher level of awareness regarding some formats. precisely in the countries that participate in this format.

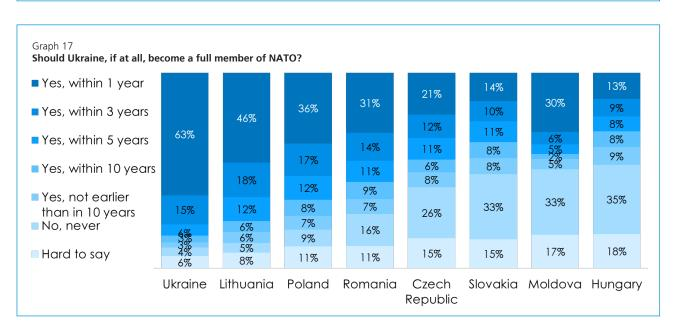
Please indicate whether or not you know the following formats of regional cooperation between your country and Ukraine? % of those who chose "No, I don't know, I would like to know more"

	Ukraine	Poland	Slovakia	Hungary	Czech Republic	Lithuania	Romania	Moldova
Bucharest-Chisinau-Kyiv	47%	35%	36%	41%	38%	47%	39%	28%
Three Seas initiative	43%	19%	37%	43%	38%	45%	46%	40%
Lublin Triangle	43%	34%	39%	43%	40%	36%	51%	40%
The Visegrad Four	42%	14%	9%	13%	13%	38%	40%	41%
Warsaw-London-Kyiv	34%	30%	35%	42%	35%	39%	45%	35%

Graph 16

Should Ukraine, if at all, become a full member of the EU?





3.6 PERCEPTION OF BILATERAL RELATIONS

Ukrainians tend to think that the most successful are Ukraine's relations in matters of European integration, especially with Poland (mean 6.49). The most problematic issues are about historical memory, especially with Hungary (mean 3.65). However, Ukrainian population does not see strong problems in matters of historical memory towards Poland.

With increasing age, Ukrainians have a worse assessment of Ukraine's relations with Hungary in all fields. Also, respondents from Kyiv tend to rate Ukraine's relations with Hungary the worst.

Respondents generally tend to think that the most successful are their country's relations with Ukraine

in matters of economic cooperation, TOP-3 countries to think so are Lithuania (mean 5.43), Moldova (mean 4.80) and Poland (mean 4.74). The most problematic issues are about historical memory, especially for Hungary (mean 2.93).

3.7 WAYS TO TACKLE VARIOUS THREATS

The majority among Ukrainians (60%) think that the most effective way to resolving the military threat from Russia is on NATO level. The percentage increases with the age of the respondents: older people think that the most effective way. All others also think that it is the most effective way to resolve the military threat from Russia.

Graph 18

How successful or problematic are Ukraine's relations with each of the specified countries in the field: Means, 7-point scale, 1 "very problematic", 7 "very successful", answer "Hard to say" is not included. Respondents from Ukraine

	interethnic relations	in matters of historical memory	in matters of economic cooperation	in matters of European integration
Poland	6.17	5.62	6.41	6.49
Latvia	5.86	5.69	5.71	6.05
Lithuania	5.85	5.72	5.74	6.03
Estonia	5.82	5.66	5.60	6.02
Czech Republic	5.64	5.54	5.48	5.62
Slovakia	5.49	5.36	5.26	5.39
Moldova	5.18	5.06	4.76	5.03
Romania	4.89	4.74	4.79	4.92
Hungary	3.44	3.65	3.54	3.19

Graph 19

How successful or problematic are your country's relations with Ukraine regarding the following issues: Means, 7-point scale, 1 "very problematic", 7 "very successful", answer "Hard to say" is not included. Respondents from Poland, Slovakia, Hungary, Czech Republic, Lithuania, Romania, Moldova

	Poland	Slovakia	Hungary	Czech Republic	Lithuania	Romania	Moldova
in matters of military aid	4.98	4.28	2.83	4.67	5.74	4.46	3.74
in matters of economic cooperation	4.74	4.01	3.41	4.04	5.43	4.56	4.80
in matters of European integration	4.65	3.94	3.07	4.04	5.35	4.40	4.78
interethnic relations	4.52	4.26	2.88	4.25	5.50	4.05	4.95
in matters of historical memory	3.56	4.15	2.93	4.02	5.51	3.76	4.58

The majority think that the most effective way to resolving the energy crisis is on EU level. Much fewer believe that it is possible on the level of the UN structures.

The majority think that the most effective way to resolving economic difficulties and fighting inflation is on EU level. Much less believe that it is possible on the level of UN structures. 20% of Ukrainians believe that it is possible to do at the national level of Ukraine, which is the same for Moldova.

In the majority of countries people think that the most effective way to resolve the issue of radical political movements is on the EU level, while Ukrainians believe that the most effective way is on the national level of Ukraine (44%).

The majority think that the most effective way to resolve the issue of the stability of democracy is on the EU level. Ukrainians believe that it is also possible on the national level (27%).

3.8 PREPAREDNESS FOR PERSONAL INCONVENIENCES OR ECONOMIC DIFFICULTIES IN ORDER TO STRENGTHEN A COUNTRY'S ARMY

Ukraine, Lithuania and Poland are in TOP-3 by the readiness to personal inconveniences or economic difficulties in order to strengthen their country army (78%, 50%, and 40% reported "yes" or "rather yes"). Moldova, Slovakia and Czech Republic are rather unprepared for personal inconveniences or economic difficulties (56%, 54%, and 44% reported "definitely" or "rather not ready").

The large number of young people (18-34 y.o.) in Romania is unsure about the readiness to personal inconveniences or economic difficulties. The older population of Moldova is rather not ready to endure difficulties (58% of respondents 45+ are not ready), as well as people with uncompleted or completed secondary education in Moldova. Also, the more educated Ukrainians are, the more they are ready to personal inconveniences or economic difficulties.

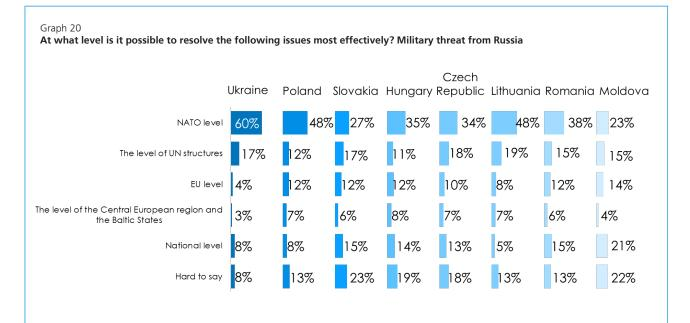
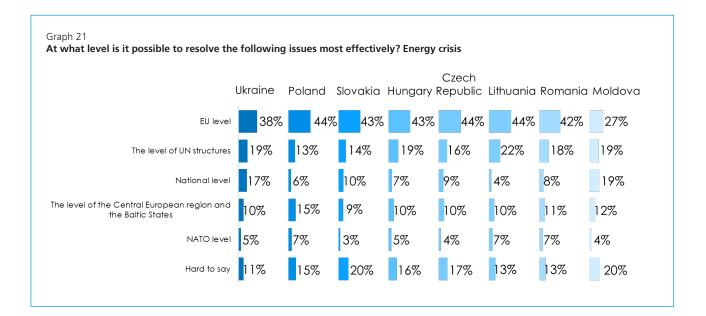


Table 1

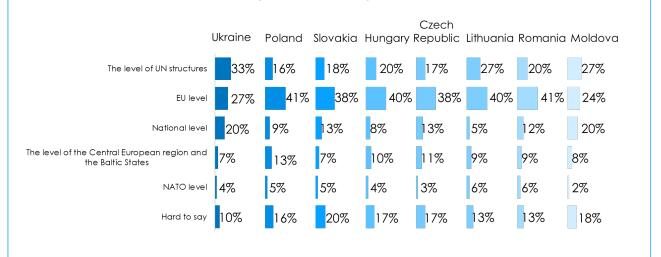
At what level is it possible to resolve the following issues most effectively? Military threat from Russia (Ukraine by age)

			Total			
	18-24	25-34	35-44	45-54	55+	Total
National level of Ukraine	13%	13%	5%	6%	7%	8%
The level of the Central European region and the Baltic States	5%	2%	0%	1%	5%	3%
EU level	5%	7%	7%	4%	2%	4%
NATO level	41%	54%	58%	66%	66%	60%
The level of UN structures	26%	14%	19%	16%	15%	17%
Hard to say	10%	10%	11%	8%	6%	8%



Graph 22

At what level is it possible to resolve the following issues most effectively? Economic difficulties, inflation





At what level is it possible to resolve the following issues most effectively? Radical political movements

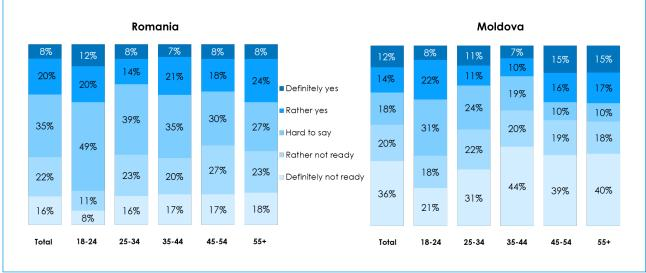
	Ukraine	Poland	Slovakia	Hungary	Czech Republic	Lithuania	ı Romanic	ı Moldova
National level	44%	12%	19%	16%	21%	14%	18%	25%
EU level	19%	33%	25%	27%	25%	31%	29%	21%
The level of UN structures	8%	9%	11%	12%	11%	13%	14%	11%
NATO level	8%	8%	7%	10%	6%	12%	12%	9%
The level of the Central European region and the Baltic States	7%	17%	9%	13%	12%	9%	9%	9%
Hard to say	14%	20%	29%	22%	25%	21%	17%	25%

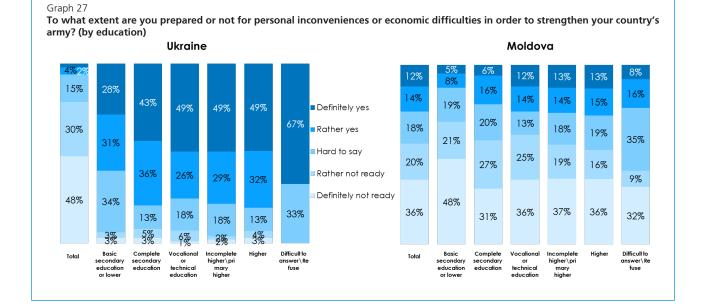
At what level is it possible to resolve the following issues most effectively? Stability of democracy and compliance with European democratic norms										
Czech Ukraine Poland Slovakia Hungary Republic Lithuania Romania Moldo										
EU level	36%	47%	42%	40%	40%	47%	49%	35%		
National level	27%	9%	12%	12%	12%	12%	6%	18%		
The level of UN structures	11%	7%	10%	12%	13%	11%	13%	14%		
The level of the Central European region and the Baltic States	8%	13%	8%	12%	12%	9%	9%	9%		
NATO level	6%	8%	4%	7%	6%	8%	8%	4%		
Hard to say	12%	16%	24%	18%	19%	13%	16%	20%		

Graph 25 To what extent are you prepared or not for personal inconveniences or economic difficulties in order to strengthen your country's army? 15% Hard to say 18% 25% 27% 26% 2% 4% 33% 35% 39% Definitely not 11% ready 30% 36% 10% 22% 29% 16% 12% Rather not 16% 17% ready 22% 22% 20% 23% 25% Rather yes 37% 26% 14% 20% 23% 16% Definitely yes 15% Ukraine Lithuania Poland Czech Romania Moldova Hungary Slovakia Republic

Graph 26

To what extent are you prepared or not for personal inconveniences or economic difficulties in order to strengthen your country's army? (by age)





3.9 LEADERSHIP ROLES

Ukrainians think that Poland (50%) is more likely to become or already is a leader in Europe, and Ukraine ranks second (39%). Other listed countries tend to think so except for Czech Republic, which ranks itself the highest (27%) and Moldova, which ranks Romania the highest (22%).

Ukrainians think that Great Britain is more likely to become or already is a leader in Europe (55%), when other listed countries tend to think that Germany is more likely to become or be the one.

3.10 DESTINATION COUNTRIES FOR UKRAINIANS, WHO LEFT THE COUNTRY BECAUSE OF THE RUSSIA'S WAR. EXPERIENCE AND MUTUAL AWARENESS.

Based on the research, the largest number of Ukrainian people left to Poland: 78% of Ukrainians have relatives, friends or acquaintances who left to this country because of the Russian war in Ukraine. Many Ukrainians also have relatives, friends or acquaintances who left to Czech Republic (46%) and Slovakia (16%). TOP-3 countries that were rated the highest through the lens of migration experience were Poland (mean 5.98), Estonia (mean 5.80) and Lithuania (mean 5.76).

Graph 28 Can any of the following countries become (or already is) a regional leader in the Central Europe and the Baltics?										
	Ukraine	Poland	Slovakia	Hungary F	Czech Republic L	ithuania	Romania	Moldova		
Poland	50%	47%	25%	23%	24%	43%	31%	21%		
Ukraine	39%	5%	4%	3%	3%	15%	7%	11%		
Lithuania	15%	6%	5%	3%	5%	26%	4%	8%		
Latvia	12%	3%	7%	3%	4%	6%	3%	7%		
Czech Republic	9%	13%	24%	13%	27%	5%	9%	8%		
Estonia	7%	4%	7%	3%	5%	10%	5%	7%		
Hungary	3%	4%	15%	20%	9%	3%	9%	11%		
Slovakia	2%	5%	14%	6%	9%	2%	3%	4%		
Romania	2%	2%	2%	4%	1%	1%	24%	22%		
Moldova	1%	1%	2%	2%	1%	1%	3%	9%		
None of the above	8%	22%	22%	37%	25%	13%	26%	27%		
Hard to say	19%	21%	24%	17%	25%	20%	17%	20%		

Graph 29

Company of the following company of the second for	· · · · · · · · · · · · · · · · · · ·
Can any of the following countries become (or	r aiready is) a leader in Europe?

					Czech			
	Ukraine	Poland S	lovakia l	Hungary F	Republic	Lithuania I	Romania	Moldova
Great Britain	55%	23%	14%	23%	15%	27%	20%	30%
Germany	34%	46%	50%	52%	42%	37%	56%	54%
Poland	28%	19%	5%	4%	6%	18%	5%	6%
France	15%	23%	28%	30%	21%	19%	34%	29%
Switzerland	10%	8%	15%	12%	11%	7%	9%	14%
Austria	3%	2%	10%	7%	7%	3%	6%	5%
Czech Republic	2%	2%	6%	2%	12%	2%	1%	2%
Belgium	2%	5%	8%	79%	5%	3%	5%	5%
Italy	2%	5%	6%	6%	3%	4%	6%	8%
Spain	1%	3%	4%	3%	3%	2%	5%	5%
Other	0%	0%	1%	2%	1%	1%	1%	3%
Other: Ukraine	3%							
Hard to say	16%	22%	25%	23%	28%	7 26%	19%	19%

Do you have relatives, friends or acquaintances who left for any of the specified countries because of the Russian war in Ukraine? % of those who chose "Yes". Based on what you know, how do your relatives\friends\acquaintances who left for one of the specified countries because of Russia's war in Ukraine rate their migration experience? (among those who have relatives\friends\ acquaintances in these countries) Means, 7-point scale, 1 "very negative", 7 "very positive", answer "Hard to say" is not included



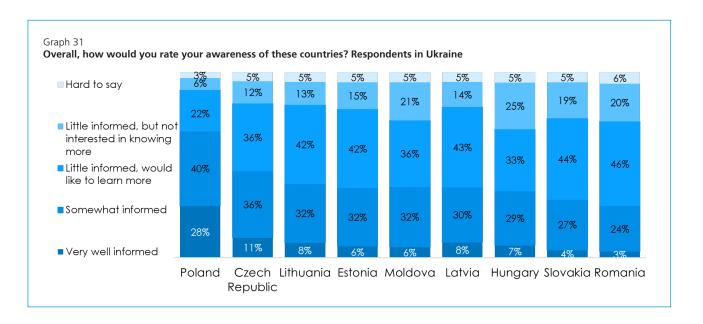
Ukrainians are well or somewhat informed the most about Poland (68% somewhat or very well informed) and Czech Republic (47% somewhat or very well informed). They also want to learn about Romania and Slovakia the most (46% and 44%).

Ukrainians mostly searched for information or news about political events in Poland (59%), Moldova (33%) and Hungary (31%). They searched for information or news about social life and culture in Poland (54%), Czech Republic (30%), and Lithuania (26%) the most.

Most people in the polled countries of Central Europe don't know personally anyone who moved to their country because of Russia's war in Ukraine. The highest percentage of people who know someone personally is in Moldova (56% named who those people are), and in Romania and Hungary the percentage of people who don't know personally anyone who moved to their country because of Russia's war in Ukraine is the highest (78% and 77%). The majority feel rather positive towards Ukrainians left for their country because of the war. Lithuania (8.46), Romania (8.03) and Moldova (7.98) are the most positive in their attitude.

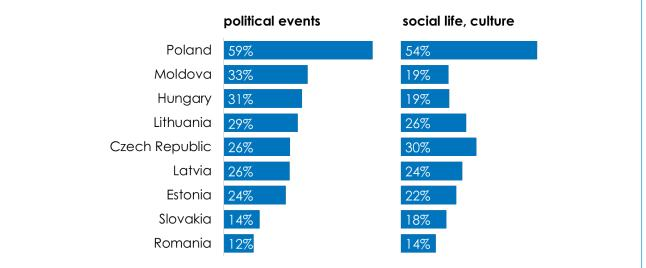
The most popular sources of information about events in Ukraine for all the polled countries are national TV and national news websites. Facebook groups are the most popular way to get information about events in Ukraine through social media, except for Poland and Moldova, where YouTube is the most popular social media.

Overall, respondents trust their country's national media sources the most. Top-3 countries to trust their national media sources and Ukrainian media sources the most are Lithuania (3.77 and 3.69), Poland (3.67 and 3.51), and Romania (3.44 and 3.17). Hungary shows the lowest level of trust in any sources of information about Russia's war in Ukraine (2.79 for national sources, 2.69 for Ukrainian sources, 2.45 for Russian sources).



Graph 32

In the last month, have you searched/read/watched information or news about ... in these countries? % of those who chose "Yes". Respondents in Ukraine

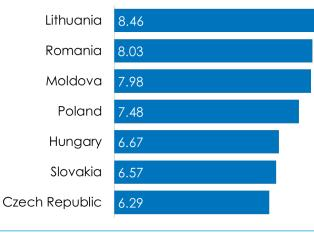


Graph 33

Do you personally know someone who moved to your country because of Russia's war in Ukraine?

	Romania	Hungary	Slovakia	Poland	Lithuania	Czech Republic	Moldova
No, I do not personally know such people	78%	77%	70%	66%	64%	63%	42%
Yes, these are my acquaintances	11%	10%	10%	19%	16%	13%	34%
Yes, these are my colleagues	3%	7%	8%	9%	8%	12%	10%
Yes, these are my friends	3%	4%	5%	6%	6%	7%	16%
Yes, these are my relatives	2%	1%	1%	2%	3%	2%	13%
Yes, other	2%	1%	4%	1%	3%	2%	4%
Other: neighbors	0%	0%	1%	1%	1%	2%	0%
Other: children's classmates	0%	0%	0%	0%	0%	1%	0%
Hard to say	2%	3%	3%	2%	4%	3%	2%

How would you rate your general attitude towards Ukrainians who left for your country because of Russia's war in Ukraine? Means, 11-point scale, 0 "very negative", 10 "very positive", answer "Hard to say" is not included



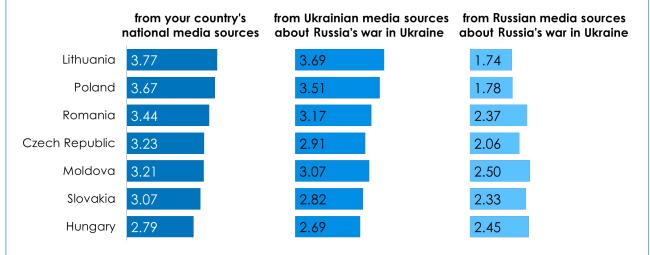
Graph 35

Where do you most often get the information about the events in Ukraine?

				Czech			
	Poland	Slovakia	Hungary	Republic	Lifhuania	Romania	Moldova
National TV National news websites International news websites Youtube Facebook groups International TV channels Instagram People in Ukraine I know personally Twitter TikTok Ukrainian TV channels Ukrainian news websites Russian TV channels Russian news websites People in russia I know personally	Poland 58% 50% 18% 17% 14% 9% 8% 7% 5% 5% 4% 3% 3% 1% 1%	Slovakia 29% 13% 13% 21% 14% 8% 6% 4% 4% 3% 4% 5% 2% 2% 2%	Hungary 45% 28% 16% 29% 18% 3% 4% 4% 4% 4% 17% 3% 4% 17% 3% 3% 1%	Republic 52% 43% 20% 11% 14% 15% 6% 8% 7% 2% 2% 3% 2% 3% 2% 3%	Lithuania 66% 21% 25% 32% 18% 6% 5% 3% 6% 14% 13% 7% 4% 2% 1%	Romania 69% 45% 29% 15% 23% 25% 6% 3% 2% 6% 4% 4% 2% 4% 2% 1%	Moldova 47% 31% 32% 27% 16% 12% 16% 4% 15% 15% 17% 29% 11% 12% 10% 8%
Other Other: Internet in general I do not receive such information Hard to say	1% 0% 4% 2%	3% 0% 12% 4%	1% 1% 6% 2%	4% 0% 8% 2%	2% 0% 2% 2%	1% 0% 3% 1%	0% 0% 2% 1%

Graph 36

How true or not, in your opinion, is the information about Russia's war in Ukraine? (in different media) Means, 5-point scale, 1 "Absolutely false", 5 "Absolutely true", answer "Hard to say" is not included



3.11 SAFETY AGAINST THE BACKGROUND OF RUSSIA'S WAR IN UKRAINE

The majority are rather feeling safe considering the hostilities in Ukraine, only in Moldova the mean is 4.33. Lithuania (6.46) and Czech Republic (6.41) feel the safest.

3.12 MILITARY AND ECONOMIC SUPPORT FOR UKRAINE

More than half of respondents from Lithuania (60%) and Poland (54%) tend to the fact that the Central European and Baltic states should provide even more military support to Ukraine. Slovakia, Hungary and Czech Republic definitely or rather disagree with it (48%, 46% and 43% respectively). Representatives of the older generation in Lithuania are most tended to support (69%), as well as those who have incomplete or completed higher education (62% and 68%). More than half of the people aged 45+ in Hungary oppose providing military aid to Ukraine if it means economic hardship for that country. Moreover, there are the most people who are not tended to support among the representatives of the older generation in Hungary and Slovakia.

More than half of respondents from Lithuania (61%) and almost half from Poland (49%) and Moldova (47%) tend to the fact that the Central European and Baltic states should provide even more economic support to Ukraine. In Poland, 27% of young people oppose providing economic support to Ukraine, and 40% are unsure. Among older people (those who experienced Soviet Union), the share of those who think so is only 9%.

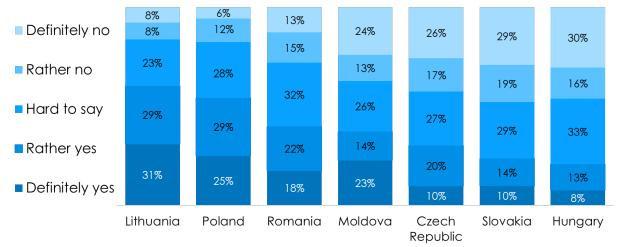
Graph 37

To what extent do you feel safe considering the hostilities in Ukraine? Means, 11-point scale, 0 "in great danger", 10 "absolutely safe", answer "Hard to say" is not included

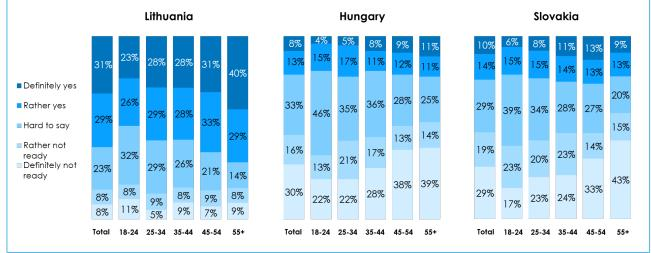




Should the Central European and Baltic states provide even more military support to Ukraine to fight the war with Russia, even if it results in economic difficulties for you and your country?



Should the Central European and Baltic states provide even more military support to Ukraine to fight the war with Russia, even if it results in economic difficulties for you and your country? (by age)



Graph 40

Should the Central European and Baltic states provide even more economic support to Ukraine, even if this results in economic difficulties for you and your country?

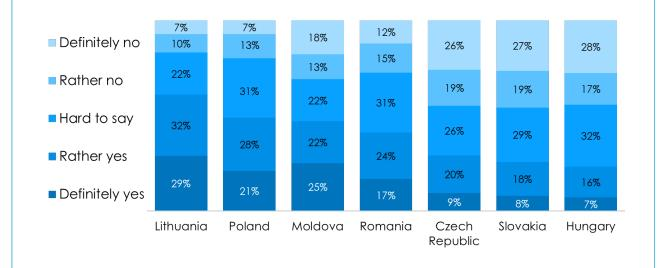


Table 2

Should the Central European and Baltic states provide even more economic support to Ukraine, even if this results in economic difficulties for you and your country? (Poland by age)

	Age						
	18-24	18-24 25-34 35-44	35-44	45-54	55+	Total	
Definitely yes	11%	14%	16%	26%	34%	21%	
Rather yes	21%	23%	25%	29%	38%	28%	
Hard to say	40%	37%	35%	29%	19%	31%	
Rather no	19%	15%	14%	13%	5%	13%	
Definitely no	8%	11%	10%	3%	4%	7%	

3.13 NATO CONTINGENTS AND ASSESSMENT OF RUSSIA'S AGGRESSION

Respondents from Lithuania think that there is rather an insufficient number of NATO contingents on their territory (40% definitely or rather insufficient), in other countries respondents are rather satisfied with it.

Countries that mostly agree with the statement "Russian aggression in Ukraine is groundless" are Poland (mean 3.06), Lithuania (mean 3.53), Romania (mean 4.23), and Czech Republic (mean 4.35). 41% of respondents from Moldova rather agree with the statement "Russian aggression in Ukraine is a reaction to the decisions and actions of Western countries".

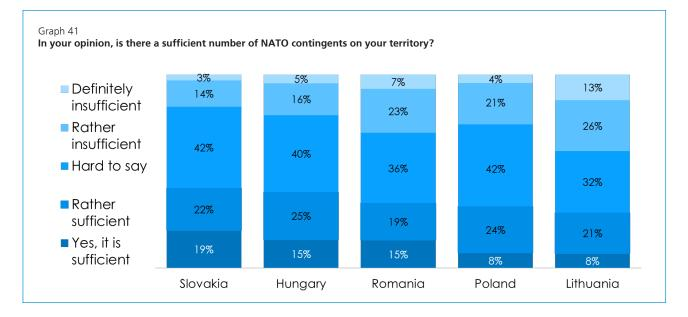
The majority agrees that European Union is fully or partially dependent on the energy resources from Russia.

In Hungary the percentage of "Yes" answers prevails over others (51%).

3.14 NATIONAL INTERESTS AND CONSE-QUENCES OF RUSSIA'S WAR IN UKRAINE

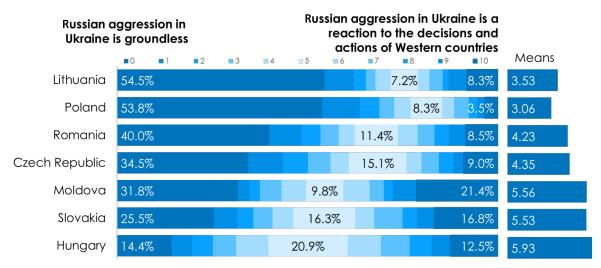
The majority of respondents from all the countries feel the consequences of Russia's war against Ukraine in their country – more than 80% of people in Moldova, Hungary, Czech Republic, Romania, and Poland do or rather feel them.

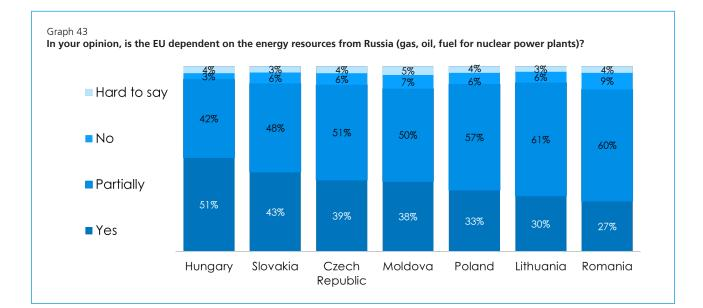
The most popular consequences for all countries are rising prices for goods and utility services, threats to the security of the country. 20% of Lithuanians agree that the awareness about Ukraine is raising as a consequence of the war.



Graph 42

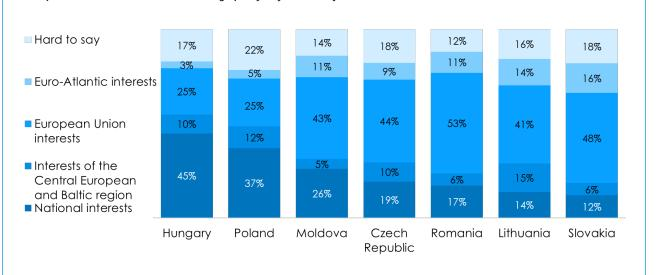
Which of the following statements best matches your opinion? 11-point scale, where 0 means completely agree with the statement "Russian aggression in Ukraine is groundless" and 10 – completely agree with the statement "Russian aggression in Ukraine is a reaction to the decisions and actions of Western countries"





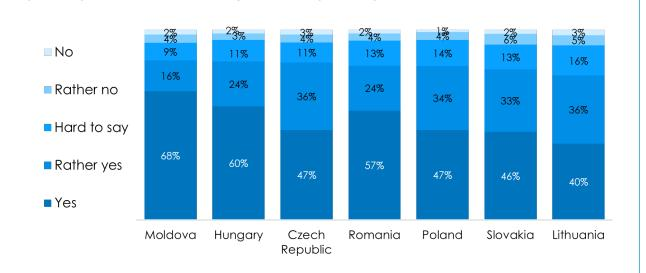
Graph 44

What prevails in the formation of the foreign policy of your country?



Graph 45

Do you feel any consequences of Russia's war against Ukraine in your country?



				Czech			
	Poland	Slovakia	Hungary	Republic	Lithuania	Romani	a Moldo
Rising prices for goods, deterioration of purchasing power	69%	79%	76%	75%	63%	77%	68%
Rising prices for utility services, energy	64%	66%	66%	71%	67%	75%	73%
Threat to the security of the country	44%	44%	25%	31%	38%	42%	50%
Getting rid of energy dependence on russia	19%	22%	21%	18%	22%	20%	14%
Additional burden on the education sector		5%	12%	18%	6%	3%	4%
Competition for jobs and fewer opportunities for employment	17%	13%	12%	12%	8%	7%	8%
Loss of the opportunity to trade freely with russia	11%	21%	23%	15%	9%	13%	279
Improvement of relations with Ukrainians	11%	4%	4%	4%	10%	6%	7%
Strengthening the security of my country	9%	8%	11%	5%	25%	13%	11%
Raising awareness about Ukraine	9%	5%	4%	18%	20%	8%	4%
Inflow of qualified workforce	6%	4%	4%	3%	1%	2%	3%
Revival of communication in community due to new people	4%	1%	2%	2%	5%	2%	2%
Other	1%	0%	0%	1%	0%	0%	0%
Other: incompetent pro-russian government	0%	0%	1%	0%	0%	0%	0%
Hard to say	1%	1%	2%	0%	0%	1%	1%

In all countries except for Hungary and Czech Republic female respondents feel threat to the security of their country significantly more than male respondents. In Romania, Poland and Slovakia respondents with basic secondary education feel rising prices for goods less but feel competition for jobs more. Also, in all countries except Lithuania young people (18-24 y.o.) tended to feel less threat to the security of their country, when in Poland people age 45+ are worried about it the most.

National interests prevail in the formation of the foreign policy in Hungary (45%) and Poland (37%), compared to others. The highest level of European Union interests prevailing is in Romania (53%) and Slovakia (48%). Lithuania and Poland demonstrate a higher level of the Central European and Baltic region interests compared to other countries (15% and 12%).

	S	ex	Age					
	Male	Female	18-24	25-34	35-44	45-54	55+	Total
Romania								
Rising prices for goods, deterioration of purchasing power	76%	78%	71%	74%	76%	79%	84%	77%
Rising prices for utility services, energy	74%	77%	66%	74%	75%	78%	78%	75%
Threat to the security of my country	37%	47%	27%	40%	42%	47%	46%	42%
Getting rid of energy dependence on russia for my country and the EU in general	22%	18%	22%	21%	18%	16%	27%	20%
Strengthening the security of my country	15%	11%	18%	9%	12%	13%	17%	13%
Loss of the opportunity to trade freely with russia due to sanctions	13%	13%	23%	12%	10%	15%	12%	13%
Raising awareness about Ukraine	5%	10%	12%	8%	9%	7%	5%	8%
Competition for jobs and fewer opportunities for employment	5%	10%	14%	10%	7%	7%	3%	7%
Improvement of relations with Ukrainians	9%	4%	9%	3%	5%	7%	8%	6%
Additional burden on the education sector	2%	4%	3%	4%	6%	1%	1%	3%
Inflow of qualified workforce	2%	3%	5%	2%	3%	1%	2%	2%
Revival of communication in my community thanks to new people (in particular, refugees from Ukraine)	2%	1%	1%	2%	3%	1%	0%	2%
Other	0%	0%	0%	0%	0%	0%	0%	0%
Hard to say	1%	1%	1%	1%	0%	1%	1%	1%
Other: incompetent pro-russian government	0%	0%	0%	0%	0%	0%	0%	0%

Graph 46

RESULTS

	S	ex			Age			
	Male	Female	18-24	25-34	35-44	45-54	55+	Total
Poland								,
Rising prices for goods, deterioration of purchasing power	68%	70%	67%	69%	69%	72%	67%	69%
Rising prices for utility services, energy	65%	63%	49%	66%	61%	67%	69%	64%
Threat to the security of my country	39%	48%	25%	38%	43%	46%	58%	44%
Getting rid of energy dependence on russia for my country and the EU in general	20%	18%	14%	20%	17%	20%	20%	19%
Strengthening the security of my country	12%	7%	6%	7%	9%	13%	11%	9%
Loss of the opportunity to trade freely with russia due to sanctions	14%	8%	14%	13%	12%	7%	9%	11%
Raising awareness about Ukraine	10%	9%	15%	10%	10%	8%	6%	9%
Competition for jobs and fewer opportunities for employment	12%	21%	33%	20%	14%	15%	10%	17%
Improvement of relations with Ukrainians	14%	7%	10%	4%	11%	12%	15%	11%
Additional burden on the education sector	14%	21%	21%	17%	22%	16%	15%	18%
Inflow of qualified workforce	6%	6%	10%	7%	7%	4%	5%	6%
Revival of communication in my community thanks to new people (in particular, refugees from Ukraine)	4%	4%	10%	4%	5%	3%	2%	4%
Other	1%	1%	2%	2%	0%	2%	0%	1%
Hard to say	1%	0%	0%	1%	0%	0%	1%	1%
Other: incompetent pro-russian government	0%	0%	0%	0%	0%	0%	0%	0%
Slovakia								
Rising prices for goods, deterioration of purchasing power	77%	81%	75%	82%	81%	77%	81%	79%
Rising prices for utility services, energy	65%	67%	57%	67%	70%	69%	62%	66%
Threat to the security of my country	38%	51%	31%	44%	46%	49%	44%	44%
Getting rid of energy dependence on russia for my country and the EU in general	26%	17%	21%	19%	20%	21%	27%	22%
Strengthening the security of my country	10%	6%	6%	8%	8%	6%	10%	8%
Loss of the opportunity to trade freely with russia due to sanctions	23%	18%	16%	21%	14%	18%	32%	21%
Raising awareness about Ukraine	6%	4%	11%	7%	4%	5%	1%	5%
Competition for jobs and fewer opportunities for employment	11%	15%	27%	16%	9%	13%	7%	13%
Improvement of relations with Ukrainians	5%	3%	10%	3%	4%	2%	3%	4%
Additional burden on the education sector	5%	6%	9%	6%	4%	8%	1%	5%
Inflow of qualified workforce	5%	3%	5%	2%	4%	5%	3%	4%
Revival of communication in my community thanks to new people (in particular, refugees from Ukraine)	1%	1%	2%	1%	0%	1%	1%	1%
Other	1%	0%	0%	1%	0%	1%	0%	0%
Hard to say	1%	1%	0%	1%	1%	0%	1%	1%
Other: incompetent pro-russian government	0%	0%	0%	0%	0%	0%	0%	0%
Hungary								
Rising prices for goods, deterioration of purchasing power	76%	75%	66%	75%	73%	79%	79%	76%
Rising prices for utility services, energy	67%	65%	58%	60%	67%	70%	70%	66%
Threat to the security of my country	22%	27%	17%	24%	27%	26%	26%	25%
Getting rid of energy dependence on russia for my country and the EU in general	23%	20%	16%	17%	27%	21%	22%	21%
Strengthening the security of my country	10%	13%	5%	7%	11%	10%	21%	11%
Loss of the opportunity to trade freely with russia due to sanctions	25%	20%	12%	20%	21%	31%	23%	23%

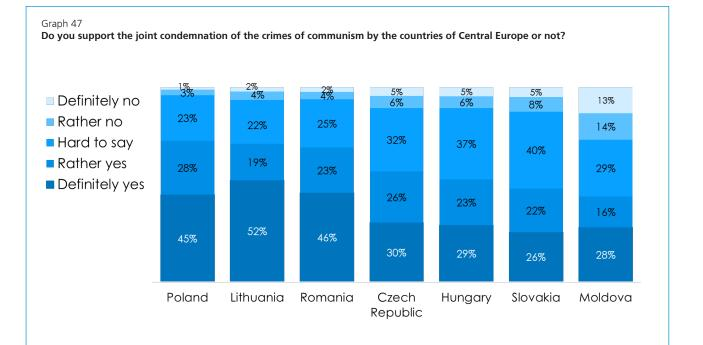
	S	ex			Age			Terre
	Male	Female	18-24	25-34	35-44	45-54	55+	Tota
Raising awareness about Ukraine	4%	3%	10%	4%	3%	3%	2%	4%
Competition for jobs and fewer opportunities for employment	11%	13%	14%	19%	10%	10%	8%	12%
Improvement of relations with Ukrainians	4%	3%	6%	4%	3%	2%	4%	4%
Additional burden on the education sector	10%	13%	23%	15%	15%	9%	4%	12%
Inflow of qualified workforce	4%	4%	8%	5%	3%	3%	2%	4%
Revival of communication in my community thanks to new people (in particular, refugees from Ukraine)	3%	2%	8%	2%	2%	2%	0%	2%
Other	0%	0%	1%	0%	0%	0%	1%	0%
Hard to say	1%	3%	5%	2%	1%	1%	2%	2%
Other: incompetent pro-russian government	2%	1%	1%	1%	2%	2%	2%	1%
Czech Republic		1		1	1	1	1	1
Rising prices for goods, deterioration of purchasing power	73%	78%	75%	72%	76%	77%	76%	75%
Rising prices for utility services, energy	72%	70%	73%	66%	71%	76%	69%	71%
Threat to the security of my country	28%	34%	19%	28%	28%	33%	41%	31%
Getting rid of energy dependence on russia for my country and the EU in general	23%	14%	9%	20%	20%	17%	20%	18%
Strengthening the security of my country	6%	4%	6%	3%	6%	2%	9%	5%
Loss of the opportunity to trade freely with russia due to sanctions	15%	15%	13%	11%	14%	16%	19%	15%
Raising awareness about Ukraine	19%	16%	34%	21%	15%	16%	11%	18%
Competition for jobs and fewer opportunities for employment	7%	17%	18%	17%	13%	9%	8%	12%
Improvement of relations with Ukrainians	6%	3%	4%	7%	4%	3%	3%	4%
Additional burden on the education sector	15%	22%	17%	19%	22%	16%	17%	18%
Inflow of gualified workforce	3%	3%	3%	4%	3%	2%	3%	3%
Revival of communication in my community thanks to new people (in particular, refugees from Ukraine)	3%	1%	1%	4%	1%	2%	1%	2%
Other	0%	1%	1%	0%	1%	0%	1%	1%
Hard to say	0%	0%	1%	1%	0%	0%	0%	0%
Other: incompetent pro-russian government	0%	0%	0%	0%	0%	0%	0%	0%
Moldova		1		I	I		l	1
Rising prices for goods, deterioration of purchasing power	69%	67%	63%	64%	69%	77%	65%	68%
Rising prices for utility services, energy	71%	74%	74%	74%	78%	70%	69%	73%
Threat to the security of my country	45%	55%	39%	53%	52%	46%	54%	50%
Getting rid of energy dependence on russia for my country and the EU in general	17%	12%	11%	17%	16%	15%	10%	14%
Strengthening the security of my country	12%	9%	16%	11%	9%	11%	8%	11%
Loss of the opportunity to trade freely with russia due to sanctions	22%	31%	21%	24%	25%	24%	37%	27%
Raising awareness about Ukraine	4%	4%	2%	5%	1%	8%	2%	4%
Competition for jobs and fewer opportunities for employment	9%	7%	5%	5%	7%	11%	10%	8%
Improvement of relations with Ukrainians	9%	6%	14%	5%	5%	8%	10%	7%
Additional burden on the education sector	4%	3%	9%	2%	3%	1%	5%	4%
Inflow of qualified workforce	4%	3%	5%	2%	2%	3%	5%	3%
Revival of communication in my community thanks to new people (in particular, refugees from Ukraine)	2%	3%	2%	4%	2%	2%	2%	2%
Other	0%	0%	0%	0%	0%	0%	0%	0%
Hard to say	1%	1%	2%	3%	0%	0%	0%	1%
Other: incompetent pro-russian government	0%	0%	0%	0%	0%	0%	0%	0%

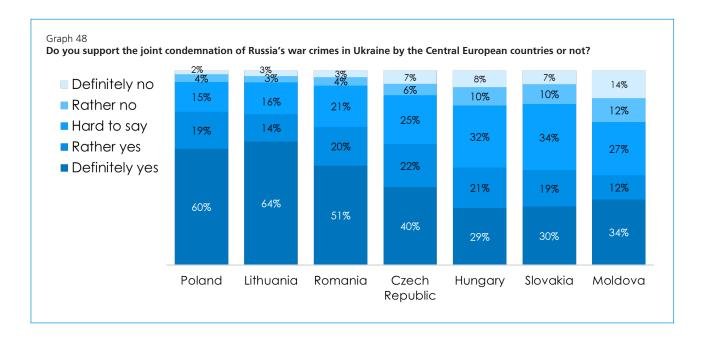
	S	ex			Age			Total
	Male	Female	18-24	25-34	35-44	45-54	55+	Total
Lithuania								
Rising prices for goods, deterioration of purchasing power	63%	63%	56%	60%	66%	62%	66%	63%
Rising prices for utility services, energy	65%	69%	61%	66%	64%	69%	72%	67%
Threat to the security of my country	32%	43%	34%	40%	35%	38%	39%	38%
Getting rid of energy dependence on russia for my country and the EU in general	27%	18%	19%	25%	18%	17%	30%	22%
Strengthening the security of my country	24%	26%	16%	20%	29%	22%	31%	25%
Loss of the opportunity to trade freely with russia due to sanctions	9%	9%	10%	6%	9%	11%	8%	9%
Raising awareness about Ukraine	20%	20%	26%	16%	21%	21%	19%	20%
Competition for jobs and fewer opportunities for employment	7%	10%	17%	12%	7%	7%	4%	8%
Improvement of relations with Ukrainians	12%	8%	11%	11%	7%	10%	10%	10%
Additional burden on the education sector	6%	6%	8%	5%	9%	6%	3%	6%
Inflow of qualified workforce	2%	1%	2%	2%	2%	1%	0%	1%
Revival of communication in my community thanks to new people (in particular, refugees from Ukraine)	5%	4%	9%	6%	5%	3%	4%	5%
Other	0%	1%	0%	0%	1%	0%	0%	0%
Hard to say	0%	0%	0%	0%	0%	0%	0%	0%
Other: incompetent pro-russian government	0%	0%	0%	0%	0%	0%	0%	0%

3.15 JOINT CONDEMNATION OF CRIMES

The majority support the joint condemnation of the crimes of communism. Top-3 countries are Poland (73% definitely or rather yes), Lithuania (71% definitely or rather yes) and Romania (69% definitely or rather yes). Respondents from Moldova showed the least support: 27% definitely or rather do not support the joint condemnation of the crimes of communism.

The majority support the joint condemnation of Russia's war crimes in Ukraine. Top-3 countries are Poland (79% definitely or rather yes), Lithuania (78% definitely or rather yes) and Romania (71% definitely or rather yes). Respondents from Moldova showed the least support there too: 26% definitely or rather do not support the joint condemnation of Russia's war crimes in Ukraine.





AUTHOR

IMPRINT

Tetiana Kostiuchenko, PhD, Senior Lecturer of Sociology Department, NaUKMA; Research Expert for Info Sapiens

Sergiy Gerasymchuk, Deputy Executive Director, Regional Initiatives and Neighborhood Program Director, Foreign Policy Council Ukrainian Prism

Mariia Koval-Honchar, Project Coordinator, Representation of the Friedrich-Ebert-Stiftung in Ukraine Friedrich-Ebert-Stiftung | Representation in Ukraine 15A, Borysoglibska Street, Kyiv 04070 Ukraine

Responsible: Felix Hett | Resident Representative for Ukraine Friedrich-Ebert-Stiftung

Tel: +38 (044) 234 0038 | Fax: +38 (044) 451 4031 http://ukraine.fes.de/

To order a publication, contact us at **ukraine@fes.de**

Commercial use of all media published by the Friedrich-Ebert-Stiftung (FES) is not permitted without the written consent of the FES.

REPRESENTATION OF THE FRIEDRICH-EBERT-STIFTUNG IN UKRAINE

The Friedrich-Ebert-Stiftung is a political foundation headquartered in Germany. Our activities are focused on the key ideas and values of social democracy: freedom, justice and solidarity. Our international cooperation is facilitated by a network of representative offices in over 100 countries around the world. Our efforts are aimed at supporting peaceful cooperation and human rights, providing assistance to the creation and consolidation of democratic institutions based on the principles of social justice and rule of law, such as free trade unions and strong civil society.

We actively stand for a social, democratic and competitive Europe in the framework of European integration processes. Guided by these principles since its opening in 1996, the FES Representation in Kyiv has supported dialogue with Ukrainian partners on a wide range of issues such as sustainable democratic development and human safety.

UKRAINE AND CENTRAL EUROPE: ATTITUDES AND PERCEPTIONS

This report sums up the result of an opinion poll conducted in Ukraine and 7 countries of Central Europe in October 2022.

The top three countries with a very or rather positive attitude towards Ukraine before the full-scale invasion on February 24, 2022, and now remain the same: Moldova, Lithuania, and Poland. The positive perception of Ukraine has increased in Lithuania (74% vs. 62% before) and Poland (61% vs. 53% before), while it has decreased in Moldova (62% vs. 71% before). More than half of the respondents in every surveyed country agreed that Ukraine should eventually become a full member of the EU. In most countries, a similar percentage is shown for NATO.

